

**Kohler Code** 

76882T-E-CP

9.0

WELS RATING (3 Star 9 Litres / min)

### Product

• Renew<sup>®</sup> organic slide shower



### **Included Components**

- 1.5m hose
- Shower head
- Wall bracket & slidebar
- Elbow

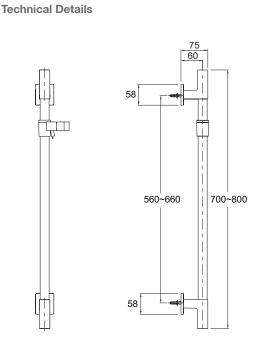
## Features

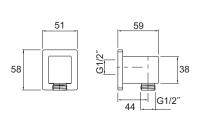
# Polished chrome

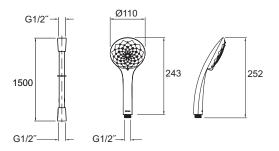
- Multi-function shower head
- Wall mounted
- Suitable for mains pressure
- KOHLER finishes resist tarnishing and corrosion

## Related Products

• Renew<sup>®</sup> geometric slide shower







### Installation Notes:

- Wall elbow G1/2" female thread.
- Optimum working pressure 300-500 kPa.
- Maximum pressure 500 kPa.
- Inline filters should be used to protect tapware from debris that may be present within the plumbing.

Australia www.kohler.com.au New Zealand www.kohler.co.nz

Sizes are approximate. All measurements shown are in millimetres. July 2018 1314067-A04-B



G½" is equal to BSP½"